

# Aetna Get Active<sup>SM</sup>

Client Administration and Reporting Tools

made available through ♦

# Administrative Access: Creating Calendar Events

20

21

Client admins (employee at sponsor that is granted admin rights) will be able to create calendar events from the admin portal.

To access the admin portal from the Aetna Get Active platform,. Click on "Admin Portal" under the Profile icon

Wireless Vision

Empty

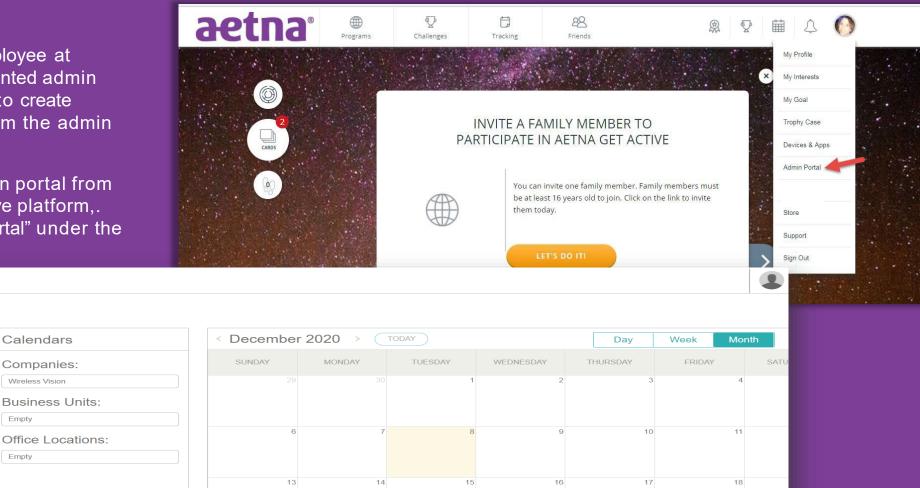
Empty

ADMIN

🛗 Calendar / Events

Challenges

Report Archive



22

23

24

25

## Calendar Events

Calendar events allow a client admin to create events that will show to all participants. It will appear on the homepage and in their calendar tool

ADMIN								
🛗 Calendar / Events								
Challenges	Calendars	< Decembe	r 2020 > (	TODAY		Day	Week	Month
Report Archive	Companies:	SUNDAY	MONDAY	TUESDAY	WEDNESDAY	THURSDAY	FRIDAY	SATU
	Wireless Vision	29		1	2	3		4
	Business Units:							
	Empty	6	7	8	9	10		11
	Office Locations:							
	Empty							
		13	14	15	16	17		18
		20	21	22	23	24		25

To add an event, click the "+" sign then follow the prompts to enter the information about the event.

		Day	y Week	Month +
TUESDAY	WEDNESDAY	THURSDAY	FRIDAY	SATURDAY
31	1	2	3	4
7 eFake Event	8	9	10	11

ADMIN	
🛗 Calendar / Events	← Back to Calendar
Custom Content Habits Daily Tips	New Event
Permissions Analytics Platform	Company Potluck!
🖾 Reporting	Add a Description
Report Archive	Event Description (to appear on the events calendar)          B       I       I       I         Come join us for our annual company potuck!         P       I         Contact & RSVP         Contact Person (optional)         HR Representative
	Contact Email (optional) HRRep@Aetna.com Allow people to RSVP? Yes No SAVE & CONTINUE

## Calendar Events

# Make sure to save and it will move you to the next section.

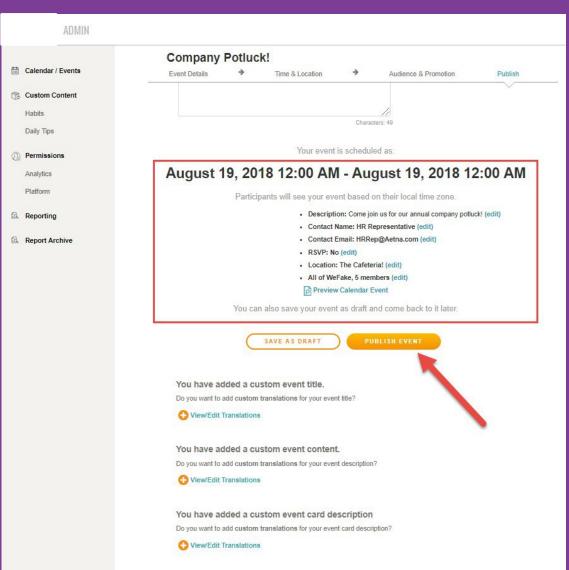
	ADMIN		
		Company Potluck!	
Calend	dar / Events	Event Details  Time & Location  Audience & Promotion	Publish
🕆 Custor	m Content	Allow people to RSVP?	
Habits		Ves No	
Daily T	īps	Select Dates & Times	
() Permis	ssions	Is this an all day event?	
Analyti	cs	O Yes 💿 No	
Platform	m	Start Date	
🖾 Report	ting	2018-08-19	
🖾 Report	t Archive		
		Start Time	
		12:00 am	
		End Date	
		2018-08-19	
		End Time	
		12:00 am	
		Location	
		Location Name (optional)	
		The Cafeteria!	
		Address (optional)	
		75 Fountain St. Providence RI, 02909	

#### If a specific office location is hosting the event, then you can segment who can see the calendar card and event information

ADMIN	
🛗 Calendar / Events	Company Potluck!
	Event Details  Time & Location  Audience & Promotion  Publish
Custom Content	12:00 am
Habits	
Daily Tips	Location
() Permissions	Location Name (optional)
Analytics	The Cafeteria!
Platform	Address (optional)
6. Reporting	75 Fountain St. Providence RI, 02909
🖾 Report Archive	Select Who Can See This Event
	Al Company Business Mail     This means everyone at WeFake can view this event! <b>Promote this event</b> on a card?
	Characters: 40

### Calendar Events

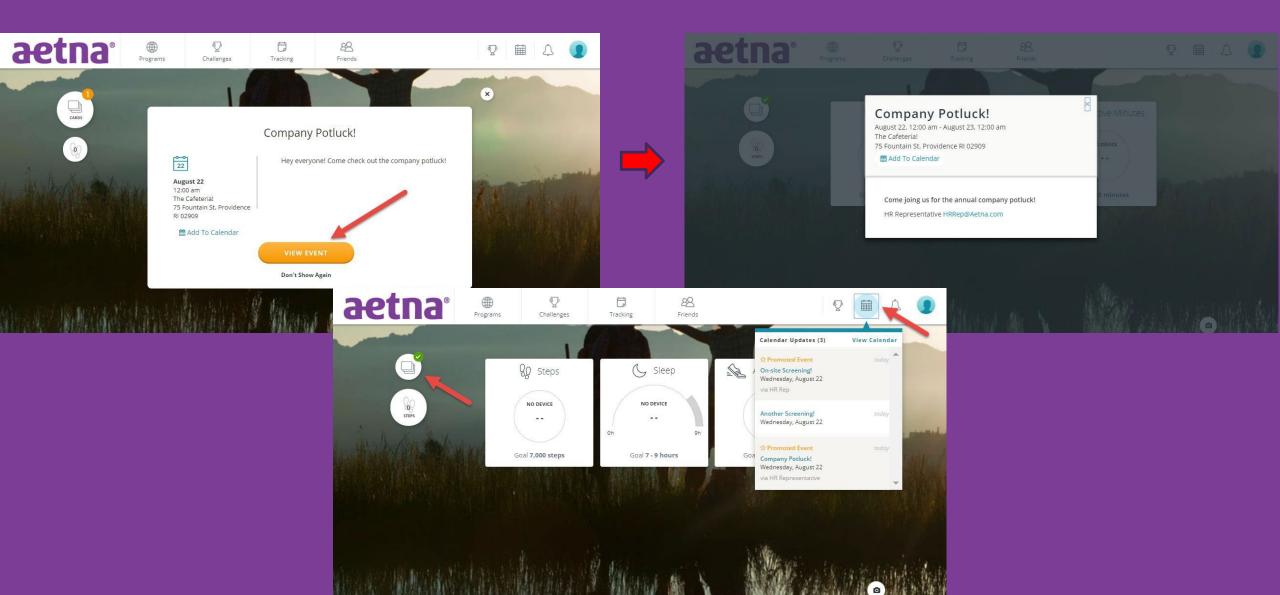
#### Publish the event for all to see.



#### Edits can be made by finding the event on the calendar, right clicking then click the pencil icon.

				Sp	onsor: WeFake	CHRISTOPHER T. Y
< August 201	8 > TODAY			Da	y Week	Month +
SUNDAY	MONDAY	TUESDAY	WEDNESDAY	THURSDAY	FRIDAY	SATURDAY
29			1	2	3	4
5		7 Test WeFake Event	8	9	10	11
12	13	14	15	16	17	18
19 Company Pollucki	20	21	22	23	24	25
28	27	28	29	30	31	1

#### Calendar Events – Member View



# Admin Access: Reporting

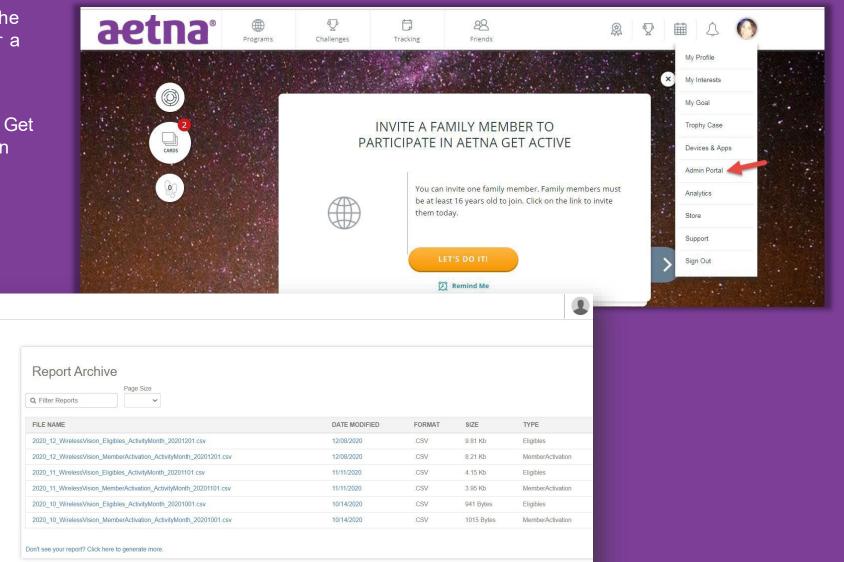
Reports will be dropped into the Report Archive two weeks after a step challenge begins.

To access reports via the Aetna Get Active platform. Click on "Admin Portal", under the Profile icon. Then, click on "Report Archive".

Ar Pulse ADMIN

Calendar / Events

Report Archive



8

# Monthly Member Report

This report will be delivered by the 5<sup>th</sup> of the month. It provides a listing of members on the platform.

A	В	с	D	E	F	G	н	I	J	К	L	М	N	0	
SponsorID	SponsorName	Eligibility	Employee	FirstName	LastName	BillingGro	Gender	DateOfBir	EligibilityFromDate	Eligibility	Enrolled	Company	BusinessU	OfficeLoca	R
3578288	Middle Market Demo	789	LAST001	First A	Last A	BillingGro	F	1/1/1900	11/1/2017		TRUE	Company	Business A	Office A	S
3578288	Middle Market Demo	456	LAST002	First B	Last B	BillingGro	F	1/1/1900	11/1/2017		TRUE	Company	Business B	Office B	S
3578288	Middle Market Demo	123	LAST003	First C	Last C	BillingGro	M	1/1/1900	10/1/2017		TRUE	Company	Business (	Office C	S
3578288	Middle Market Demo	7891	LAST004	First D	Last D	BillingGro	М	2/1/1900	11/20/2017		FALSE	Company	Business A	Office A	S
3578288	Middle Market Demo	4562	LAST005	First E	Last E	BillingGro	F	2/1/1900	1/1/2018		FALSE	Company	Business B	Office B	S
3578288	Middle Market Demo	1233	LAST006	First F	Last F	BillingGro	М	2/1/1900	1/1/2018		FALSE	Company	Business (	Office C	S
3578288	Middle Market Demo	7894	LAST007	First G	Last G	BillingGro	F	3/1/1900	1/1/2018		FALSE	Company	Business A	Office A	S
3578288	Middle Market Demo	4565	LAST008	First H	Last H	BillingGro	F	3/1/1900	1/15/2018		FALSE	Company	Business B	Office B	S
3578288	Middle Market Demo	1236	LAST009	First I	Last I	BillingGro	М	3/1/1900	1/15/2018		FALSE	Company	Business (	Office C	S

## Weekly Completers Report

This report will be delivered every Monday after the start of a challenge. It lists members in the challenge and the weeks that they have tracked data.

First	Last					Week	Total Weeks										
Name	Name	Segment	Email	Gender	Team Name	1	2	3	4	5	6	7	8	Reported	Business Unit	Location	Office
John	Doe	Employee	JDoe@Email.com	М	Worst Pace Scenario	1	1	1	1	1	1	1	1	8	South East	US	South East
Fred	Smith	Employee	FSmith@Email.com	М	Easier Said Than Run	0	0	1	1	1	1	1	1	6	North East	US	North East
Kristin	Jones	Employee	KJones@Email.com	F	Easier Said Than Run	0	0	1	0	0	1	1	0	3	North East	US	North East
Patricia	Johnson	Employee	Pjones@Email.com	F	Worst Pace Scenario	1	1	1	1	1	1	1	1	8	South East	US	South East
Sharon	Thompson	Employee	Sthompson@Email.com	F	Easier Said Than Run	0	0	0	0	0	0	0	0	0	North East	US	North East

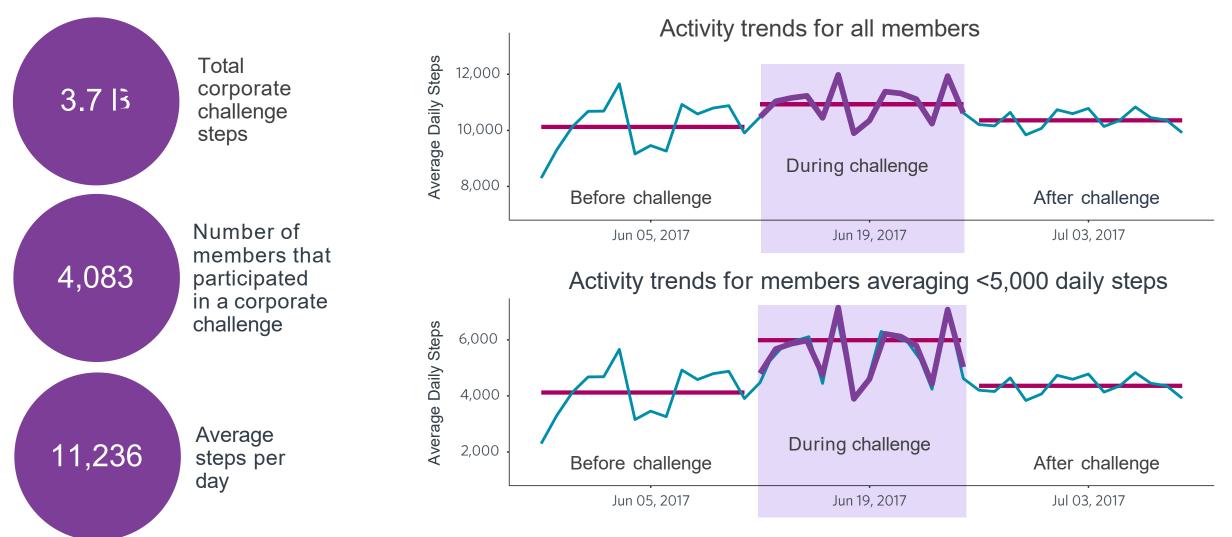
# Quarterly Challenge Report

This report will be delivered on the 15<sup>th</sup> after quarter end. It will list aggregate challenge results including number of steps taken by all members, number of participants and average daily step count. The report will only be available to those sponsors that have at least 20 members participating in that quarter's challenge.

(Sample of report shown on next slide)

# Corporate Challenge 1: Great Escapes

39% of member participated in this corporate challenge



# **Real-time Reporting**

Real-time reporting is also available for challenges via the admin portal.

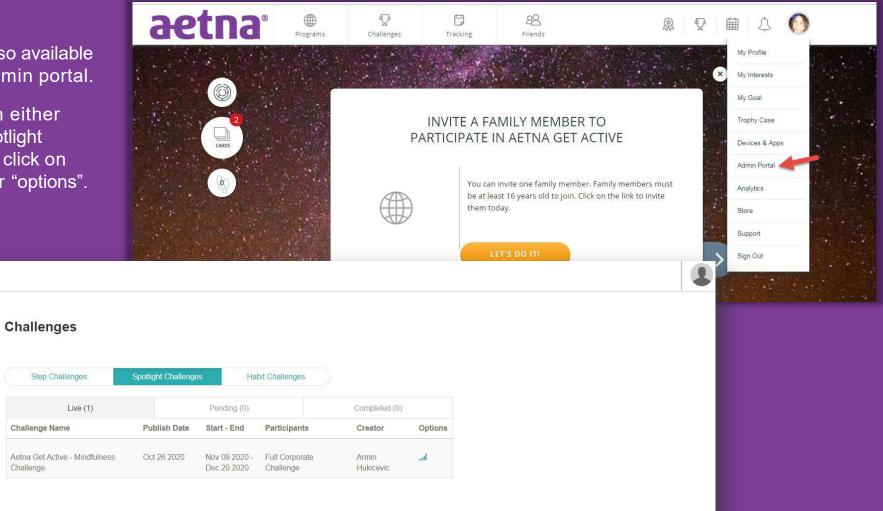
Click on "Challenge" then either "step challenges" or "Spotlight challenge" to find. Then click on the bar graph icon under "options".

ADMIN

Calendar / Events

🖓 Challenges

Report Archive



# Real-time Reporting

You can view aggregate reporting or click "export csv" button for member level data. Data is refreshed daily.

ADMIN				
ADMIN  Calendar / Events  Calend	<section-header><section-header><section-header><section-header><section-header></section-header></section-header></section-header></section-header></section-header>	ADMIN Calendar / Events Challenges Report Archive	Image: Second	

#### Aetna is the brand name used for products and services provided by one or more of the Aetna group of subsidiary companies, including Aetna Life Insurance Company and its affiliates (Aetna).

This material is for information only. Health information programs provide general health information and are not a substitute for diagnosis or treatment by a physician or other health care professional. Information is believed to be accurate as of the production date; however, it is subject to change.

For more information about Aetna plans, refer to www.aetna.com.

